Bowls Script Form Fixed or Folding Frame Sports Wheelchair

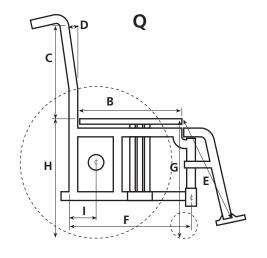


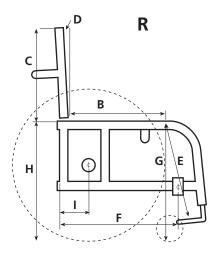
To Order Fill in the frame dimensions and features required. For variations describe in detail on a separate page. If you have any further questions contact us at the address at the bottom of the page.

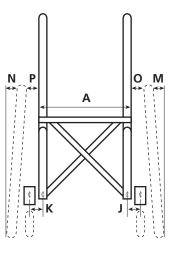
Date		Delivery details			
Name					
Address					
Phone					
Fax / Cell			Required by		
Email			(Delivery is normally 4-6 weeks	from order confirmation)	
Disability	Grading	Weight	Height	Shoe Size	T-Shirt Size
MEASUREMENTS (Re	fer to diagram helow)				
A Seat width	F Frame length (rear of backpost to centre of castor pivot)		K Castor Offset - right	Q	Fixed Frame 90875X
B Seat depth	G Seat to floor - front		M Camber - left (0°-5°)	R	Folding Frame 90875
C Back height	H Seat to floo	or - rear	N Camber - right (0°-5°)	Back S	Style (fixed frame wheelchair only)
D Back angle ^o	I Balance Po	int	O Wheel offset - left	Fo	Iding Back Fixed Back
E Seat to footplate	J Castor Offs	set - left	P Wheel offset - right		

ADDITIONAL NOTES

(you can type here)







Bowls Script Form Fixed or Folding Frame Sports Wheelchair



ivame	
FOOT REST HANGER ANGLE 70° 80° (std) 90°	
FOOT REST WIDTH Width for Pro T and V style foot rests only	IMPORTANT Foot rest Width When measuring across feet you must add 2" (50mm)
FIXED FRONT FOOT REST	
Straight Fixed Double Bow Straight Fixed D foot plate	Straight Fixed Pro T Fixed Pr
Straight Fixed 2 flip up 1 flip up	Pro T Fixed V Fixed V Fixed 1 flip up V Fixed 1 flip up
Straight Hangers	Double Bow style foot plate (std) ABS on foot plate AD11500
Pro T Hangers V Hangers	D style foot plate (std) Angle adjustable foot plate AD11520
	2 piece, flip up plastic foot plates AD11524 2 piece, flip up angle adjustable alloy foot plates AD11521 1 piece, flip up angle adjustable alloy foot plate, opens to the left AD11550 1 piece, flip up angle adjustable alloy foot plate, opens to the right (pictured) AD11550
DROP IN FOOT REST	
Straight Drop In Double Bow Straight Drop In D foot plate	Straight Drop In Pro T Drop In Pro T Drop In angle adj foot plate angle adj
Straight Hangers Pro T Hangers	Double Bow foot plate AD11580 Angle adjustable foot plate AD11520 D style foot plate AD11580 ABS on foot plate AD11500
SWING AWAY FOOT REST	
Straight Swing Away 2 flip up 1 flip up 1 flip up	Pro T Swing Away 2 flip up 1 flip up 2 flip up 1 flip up
Straight Hangers	2 piece, flip up plastic foot plates AD11560 2 piece, flip up angle adjustable alloy foot plates AD11570
Pro T Hangers V Hangers	1 piece, flip up angle adjustable alloy foot plate, opens to the left AD11555 1 piece, flip up angle adjustable alloy foot plate, opens to the right (pictured) AD11555

Bowls Script Form Fixed or Folding Frame Sports Wheelchair



Name					
CASTORS					
8" (200 x 50) pneumatic caster	with tube wrap around (std)				
FORKS					
Standard forks (std)					
PUSH HANDLES					
Nil	 ☐ In back canes (std) (folding frame wheelchair only) ☐ Removable on grab bar AD14100 (fixed frame wheelchair only) ☐ Dual clamp adj height AD14120 (fixed frame wheelchair only) 				
BRAKES					
Nil	Scissor (std)	Superlock AD14560 (push to lock with brake extensions)	Brake extensions - left AD14550		
	Push to lock (std)	Hill climbers AD14530	Brake extensions - right AD14550		
ANTI-TIPS					
Nil	With plastic wheels AD15000	Adjustable anti tips AD15010			
	With roller blades AD15030	Kick tube AD15040			
ARMRESTS					
Nil		T adjustable height with desk pad armrest AD15260			
ABS skirt guard attached to full length pad armrest AD15281		T adjustable height with full length pad armrest AD15261			
UPHOLSTERY					
Sling (std)	Standard back (std)	No cushion	Bag under chair AD16600		
	Tension adjustable back AD16010		Netting under chair AD16650		
		Cushion 2" AD16202	Bag on back of chair AD16680		
		Cushion 3" AD16203	Wheel bag AD16780		
SKIRT GUARDS					
Nil	ABS drop in AD16110	Alloy fixed AD16130	Carbon Fibre folding AD16160		
Fabric skirt guards AD16100	ABS fabric covered AD16120	Alloy folding AD16140			
STRAPS / GLOVES / IMPACT G	UARDS				
Leg strap (std)	Gloves (size & style)	Impact guards front hangers AD16400			
Heel loop straps (std)	(Size & Style)	Impact guards back bars AD1642	t guards back bars AD16420		
WHEELS					
20" BMX (std)	Other:	_			
TYRES					
20" x 1.75" Smooth tyres with tube wrap around (std)		Other:			
PUSHRIMS					
Anodised (std)	Rubber Coated AD13850	Foam Coated AD13840	Vinyl Coated AD13830		
PUSHRIMS - POSITION			 -		
Standard	In close	Onto rim			
ACCESSORIES					
Ball holder (tray) AD17020	Ball Grabber AD17021				

Bowls Script Form Folding Frame Sports Wheelchair



Name **ATTENTION** THIS IS A GUIDE TO COLOURS ONLY, how colours appear on **COLOURS** your monitor or when printed out may vary. Contact us if you require assistance or a colour sample. 27 Candy Blue This colour selection is for our aluminum frames only. We do not recommend powder coating titanium. Colour availability is subject to change without notice, contact us if you 1 Royal Blue are concerned about the availability of your colour. 72 Glass Blue 55 Silver Sparkle 16 Candy Purple 12 Silver Orbiter 48 Burgundy 46 Chrome 83 Candy Raspberry 42 Metallic Viper 88 Fluro Pink 30 Satin Black 28 Candy Red 61 High Gloss Black 11 Flame 62 Matt Black 57 Super Hot Chilli 63 Texture Matt Black 80 Candy Orange 18 Clear 71 Pure Orange **Bead Blast** (titanium only) 68 Crystal Yellow 73 Crystal Jade Custom Colour (additional cost) Description 89 Fluro Green 70 Candy Emerald 2 Hawthorn Green 17 Crystal Sapphire